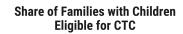
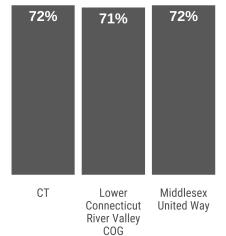
Proposed Child Tax Credit (CTC) Report: Middlesex United Way

By Andrew Carr, DataHaven, March 2024

Child Tax Credit Eligibility¹

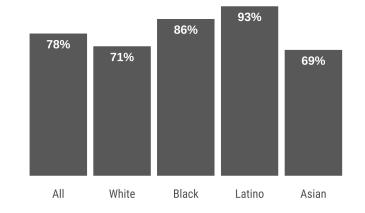
| | Total Households | Families with Children | Eligible Families | Percent Eligible | Refund Amount |
|------------------------------------|---------------------|------------------------------|----------------------|---------------------|------------------|
| Connecticut | 1.4M | 375K | 268K | 72 | \$306M |
| Lower Connecticut River Valley COG | 73K | 17K | 12K | 71 | \$14M |
| Middlesex United Way | 69K | 16K | 12K | 72 | \$13M |





Share of Families with Children Eligible for CTC by Race/Ethnicity

Greater Hartford



Demographic Profile

| | Median Income | Percent White | Percent Black | Percent Latino | Percent Asian |
|------------------------------------|------------------|------------------|------------------|-------------------|------------------|
| Connecticut | \$90K | 64 | 10 | 17 | 5 |
| Lower Connecticut River Valley COG | \$100K | 81 | 4 | 7 | 3 |
| Middlesex United Way | \$98K | 81 | 5 | 7 | 3 |

¹For more information and a description of our methodology, see the 2024 DataHaven report, "The proposed Connecticut Child Tax Credit: Estimating impacts for towns, legislative districts, and households by race and ethnicity," at ctdatahaven.org/ctctc2024.