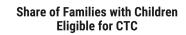
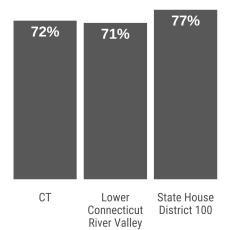
Proposed Child Tax Credit (CTC) Report: State House District 100

By Andrew Carr, DataHaven, March 2024

Child Tax Credit Eligibility¹

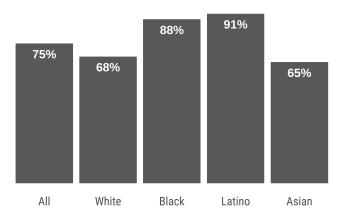
	Total Households	Families with Children	Eligible Families	Percent Eligible	Refund Amount
Connecticut	1.4M	375K	268K	72	\$306M
Lower Connecticut River Valley COG	73K	17K	12K	71	\$14M
State House District 100	10K	2,334	1,802	77	\$2M





Share of Families with Children Eligible for CTC by Race/Ethnicity





Demographic Profile

	Median Income	Percent White	Percent Black	Percent Latino	Percent Asian
Connecticut	\$90K	64	10	17	5
State House District 100	\$69K	66	14	13	3
Lower Connecticut River Valley COG	\$100K	81	4	7	3

¹For more information and a description of our methodology, see the 2024 DataHaven report, "The proposed Connecticut Child Tax Credit: Estimating impacts for towns, legislative districts, and households by race and ethnicity," at ctdatahaven.org/ctctc2024.