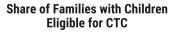
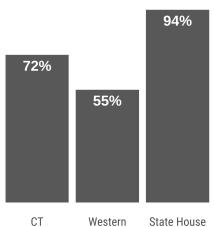
Proposed Child Tax Credit (CTC) Report: State House District 110

By Andrew Carr, DataHaven, March 2024

Child Tax Credit Eligibility¹

| | Total Households | Families with Children | Eligible Families | Percent Eligible | Refund Amount |
|--------------------------|---------------------|---------------------------|----------------------|---------------------|------------------|
| Connecticut | 1.4M | 375K | 268K | 72 | \$306M |
| Western Connecticut COG | 231K | 70K | 39K | 55 | \$44M |
| State House District 110 | 9,635 | 2,788 | 2,620 | 94 | \$3M |

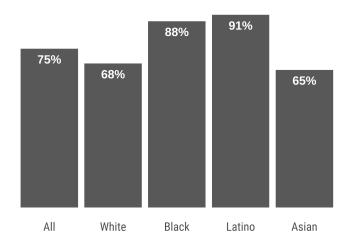




Connecticut COG District 110

Share of Families with Children Eligible for CTC by Race/Ethnicity

Connecticut



Demographic Profile

| | Median Income | Percent White | Percent Black | Percent Latino | Percent Asian |
|--------------------------|------------------|---------------|------------------|-------------------|---------------|
| Connecticut | \$90K | 64 | 10 | 17 | 5 |
| State House District 110 | \$59K | 32 | 12 | 43 | 4 |
| Western Connecticut COG | \$119K | 61 | 10 | 20 | 5 |

¹For more information and a description of our methodology, see the 2024 DataHaven report, "The proposed Connecticut Child Tax Credit: Estimating impacts for towns, legislative districts, and households by race and ethnicity," at ctdatahaven.org/ctctc2024.