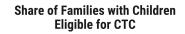
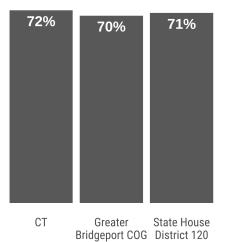
Proposed Child Tax Credit (CTC) Report: State House District 120

By Andrew Carr, DataHaven, March 2024

Child Tax Credit Eligibility¹

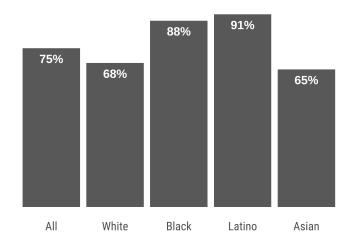
	Total Households	Families with Children	Eligible Families	Percent Eligible	Refund Amount
Connecticut	1.4M	375K	268K	72	\$306M
Greater Bridgeport COG	117K	34K	24K	70	\$27M
State House District 120	9,815	2,355	1,680	71	\$2M





Share of Families with Children Eligible for CTC by Race/Ethnicity

Connecticut



Demographic Profile

	Median Income	Percent White	Percent Black	Percent Latino	Percent Asian
Connecticut	\$90K	64	10	17	5
State House District 120	\$108K	80	5	10	1
Greater Bridgeport COG	\$83K	59	11	20	5

¹For more information and a description of our methodology, see the 2024 DataHaven report, "The proposed Connecticut Child Tax Credit: Estimating impacts for towns, legislative districts, and households by race and ethnicity," at ctdatahaven.org/ctctc2024.