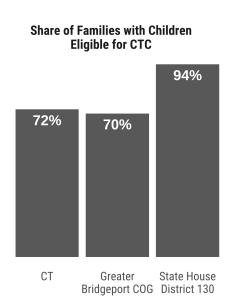
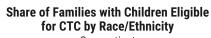
Proposed Child Tax Credit (CTC) Report: State House District 130

By Andrew Carr, DataHaven, March 2024

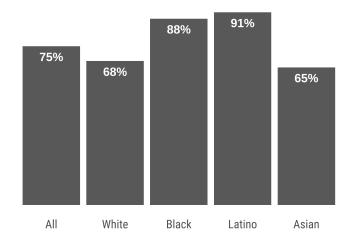
Child Tax Credit Eligibility¹

	Total Households	Families with Children	Eligible Families	Percent Eligible	Refund Amount
Connecticut	1.4M	375K	268K	72	\$306M
Greater Bridgeport COG	117K	34K	24K	70	\$27M
State House District 130	7,859	2,185	2,050	94	\$2M





Connecticut



Demographic Profile

	Median Income	Percent White	Percent Black	Percent Latino	Percent Asian
Connecticut	\$90K	64	10	17	5
State House District 130	\$43K	19	21	45	10
Greater Bridgeport COG	\$83K	59	11	20	5

¹For more information and a description of our methodology, see the 2024 DataHaven report, "The proposed Connecticut Child Tax Credit: Estimating impacts for towns, legislative districts, and households by race and ethnicity," at ctdatahaven.org/ctctc2024.