
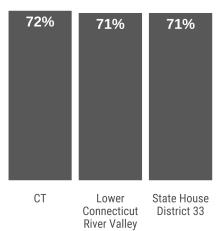
## Proposed Child Tax Credit (CTC) Report: State House District 33

By Andrew Carr, DataHaven, March 2024

## Child Tax Credit Eligibility<sup>1</sup>

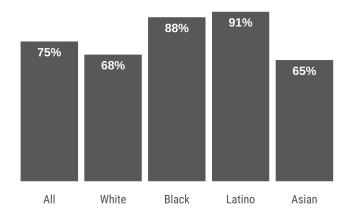
	Total Households	Families with Children	Eligible Families	Percent Eligible	Refund Amount
Connecticut	1.4M	375K	268K	72	\$306M
Lower Connecticut River Valley COG	73K	17K	12K	71	\$14M
State House District 33	10K	1,836	1,306	71	\$1M





## Share of Families with Children Eligible for CTC by Race/Ethnicity





## **Demographic Profile**

	Median Income	Percent White	Percent Black	Percent Latino	Percent Asian
Connecticut	\$90K	64	10	17	5
State House District 33	\$81K	67	13	9	7
Lower Connecticut River Valley COG	\$100K	81	4	7	3

<sup>&</sup>lt;sup>1</sup>For more information and a description of our methodology, see the 2024 DataHaven report, "The proposed Connecticut Child Tax Credit: Estimating impacts for towns, legislative districts, and households by race and ethnicity," at ctdatahaven.org/ctctc2024.