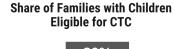
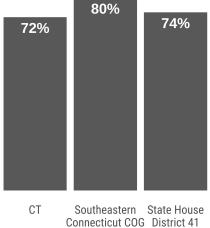
## Proposed Child Tax Credit (CTC) Report: State House District 41

By Andrew Carr, DataHaven, March 2024

## Child Tax Credit Eligibility<sup>1</sup>

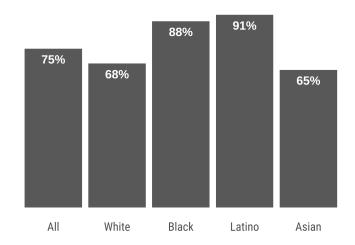
	Total Households	Families with Children	Eligible Families	Percent Eligible	Refund Amount
Connecticut	1.4M	375K	268K	72	\$306M
Southeastern Connecticut COG	114K	28K	22K	80	\$25M
State House District 41	11K	2,168	1,613	74	\$2M





## Share of Families with Children Eligible for CTC by Race/Ethnicity

Connecticut



## **Demographic Profile**

	Median Income	Percent White	Percent Black	Percent Latino	Percent Asian
Connecticut	\$90K	64	10	17	5
State House District 41	\$96K	79	2	7	5
Southeastern Connecticut COG	\$80K	75	5	11	4

<sup>&</sup>lt;sup>1</sup>For more information and a description of our methodology, see the 2024 DataHaven report, "The proposed Connecticut Child Tax Credit: Estimating impacts for towns, legislative districts, and households by race and ethnicity," at ctdatahaven.org/ctctc2024.