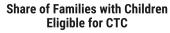
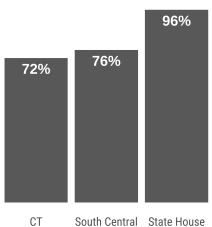
Proposed Child Tax Credit (CTC) Report: State House District 84

By Andrew Carr, DataHaven, March 2024

Child Tax Credit Eligibility¹

	Total Households	Families with Children	Eligible Families	Percent Eligible	Refund Amount
Connecticut	1.4M	375K	268K	72	\$306M
South Central Connecticut COG	226K	55K	42K	76	\$48M
State House District 84	9,068	2,519	2,417	96	\$3M

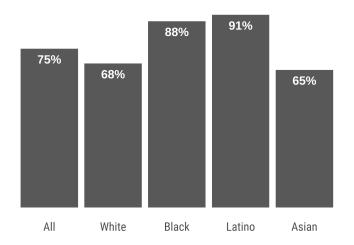




Connecticut COG District 84

Share of Families with Children Eligible for CTC by Race/Ethnicity

Connecticut



Demographic Profile

	Median Income	Percent White	Percent Black	Percent Latino	Percent Asian
Connecticut	\$90K	64	10	17	5
State House District 84	\$47K	32	11	55	1
South Central Connecticut COG	\$84K	61	12	19	4

¹For more information and a description of our methodology, see the 2024 DataHaven report, "The proposed Connecticut Child Tax Credit: Estimating impacts for towns, legislative districts, and households by race and ethnicity," at ctdatahaven.org/ctctc2024.