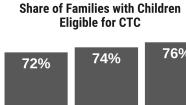
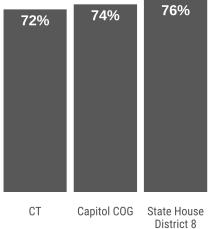
## Proposed Child Tax Credit (CTC) Report: State House District 8

By Andrew Carr, DataHaven, March 2024

## Child Tax Credit Eligibility<sup>1</sup>

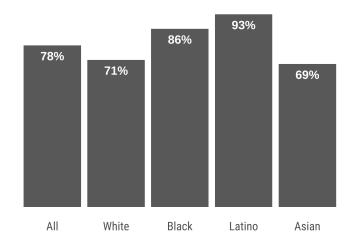
	Total Households	Families with Children	Eligible Families	Percent Eligible	Refund Amount
Connecticut	1.4M	375K	268K	72	\$306M
Capitol COG	387K	103K	76K	74	\$87M
State House District 8	9,537	2,535	1,932	76	\$2M





## **Share of Families with Children Eligible** for CTC by Race/Ethnicity

**Greater Hartford** 



## **Demographic Profile**

	Median Income	Percent White	Percent Black	Percent Latino	Percent Asian
Connecticut	\$90K	64	10	17	5
State House District 8	\$114K	91	0	4	1
Capitol COG	\$88K	61	12	18	6

<sup>&</sup>lt;sup>1</sup>For more information and a description of our methodology, see the 2024 DataHaven report, "The proposed Connecticut Child Tax Credit: Estimating impacts for towns, legislative districts, and households by race and ethnicity," at ctdatahaven.org/ctctc2024.