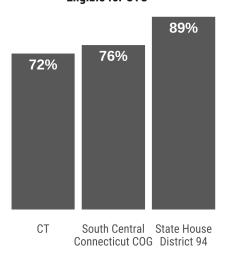

## Proposed Child Tax Credit (CTC) Report: State House District 94

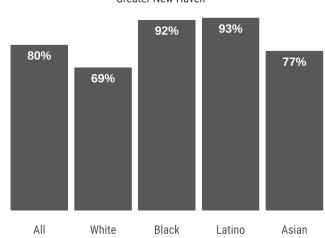
By Andrew Carr, DataHaven, March 2024

## Child Tax Credit Eligibility<sup>1</sup>

	Total Households	Families with Children	Eligible Families	Percent Eligible	Refund Amount
Connecticut	1.4M	375K	268K	72	\$306M
South Central Connecticut COG	226K	55K	42K	76	\$48M
State House District 94	7,486	2,231	1,992	89	\$2M







## Share of Families with Children Eligible for CTC by Race/Ethnicity Greater New Haven

## **Demographic Profile**

	Median Income	Percent White	Percent Black	Percent Latino	Percent Asian
Connecticut	\$90K	64	10	17	5
State House District 94	\$69K	27	44	17	7
South Central Connecticut COG	\$84K	61	12	19	4

<sup>1</sup>For more information and a description of our methodology, see the 2024 DataHaven report, "The proposed Connecticut Child Tax Credit: Estimating impacts for towns, legislative districts, and households by race and ethnicity," at ctdatahaven.org/ctctc2024.