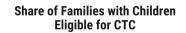
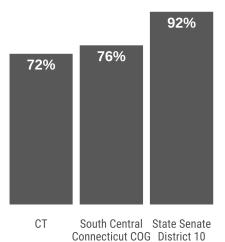
Proposed Child Tax Credit (CTC) Report: State Senate District 10

By Andrew Carr, DataHaven, March 2024

Child Tax Credit Eligibility¹

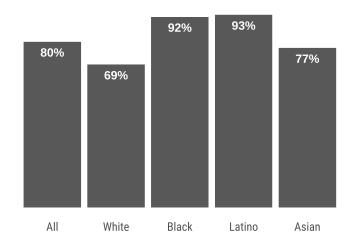
| | Total Households | Families with Children | Eligible Families | Percent Eligible | Refund Amount |
|-------------------------------|---------------------|---------------------------|----------------------|---------------------|------------------|
| Connecticut | 1.4M | 375K | 268K | 72 | \$306M |
| South Central Connecticut COG | 226K | 55K | 42K | 76 | \$48M |
| State Senate District 10 | 35K | 9,851 | 9,040 | 92 | \$10M |





Share of Families with Children Eligible for CTC by Race/Ethnicity

Greater New Haven



Demographic Profile

| | Median Income | Percent White | Percent Black | Percent Latino | Percent Asian |
|-------------------------------|------------------|------------------|------------------|-------------------|------------------|
| Connecticut | \$90K | 64 | 10 | 17 | 5 |
| State Senate District 10 | \$53K | 28 | 34 | 29 | 4 |
| South Central Connecticut COG | \$84K | 61 | 12 | 19 | 4 |

¹For more information and a description of our methodology, see the 2024 DataHaven report, "The proposed Connecticut Child Tax Credit: Estimating impacts for towns, legislative districts, and households by race and ethnicity," at ctdatahaven.org/ctctc2024.