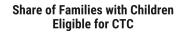
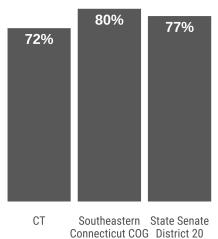
Proposed Child Tax Credit (CTC) Report: State Senate District 20

By Andrew Carr, DataHaven, March 2024

Child Tax Credit Eligibility¹

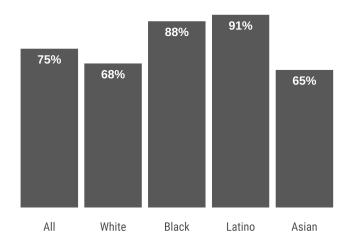
| | Total Households | Families with Children | Eligible Families | Percent Eligible | Refund Amount |
|------------------------------|---------------------|---------------------------|----------------------|---------------------|------------------|
| Connecticut | 1.4M | 375K | 268K | 72 | \$306M |
| Southeastern Connecticut COG | 114K | 28K | 22K | 80 | \$25M |
| State Senate District 20 | 39K | 9,228 | 7,104 | 77 | \$8M |





Share of Families with Children Eligible for CTC by Race/Ethnicity

Connecticut



Demographic Profile

| | Median Income | Percent White | Percent Black | Percent Latino | Percent Asian |
|------------------------------|------------------|------------------|------------------|-------------------|------------------|
| Connecticut | \$90K | 64 | 10 | 17 | 5 |
| State Senate District 20 | \$90K | 75 | 6 | 12 | 3 |
| Southeastern Connecticut COG | \$80K | 75 | 5 | 11 | 4 |

¹For more information and a description of our methodology, see the 2024 DataHaven report, "The proposed Connecticut Child Tax Credit: Estimating impacts for towns, legislative districts, and households by race and ethnicity," at ctdatahaven.org/ctctc2024.