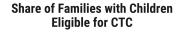
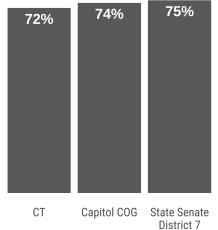
Proposed Child Tax Credit (CTC) Report: State Senate District 7

By Andrew Carr, DataHaven, March 2024

Child Tax Credit Eligibility¹

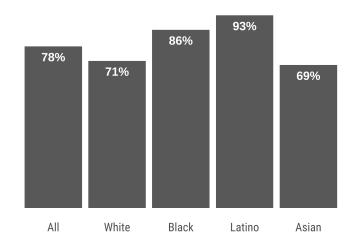
	Total Households	Families with Children	Eligible Families	Percent Eligible	Refund Amount
Connecticut	1.4M	375K	268K	72	\$306M
Capitol COG	387K	103K	76K	74	\$87M
State Senate District 7	38K	10K	7,543	7 5	\$9M





Share of Families with Children Eligible for CTC by Race/Ethnicity

Greater Hartford



Demographic Profile

	Median Income	Percent White	Percent Black	Percent Latino	Percent Asian
Connecticut	\$90K	64	10	17	5
State Senate District 7	\$99K	77	6	9	3
Capitol COG	\$88K	61	12	18	6

¹For more information and a description of our methodology, see the 2024 DataHaven report, "The proposed Connecticut Child Tax Credit: Estimating impacts for towns, legislative districts, and households by race and ethnicity," at ctdatahaven.org/ctctc2024.