
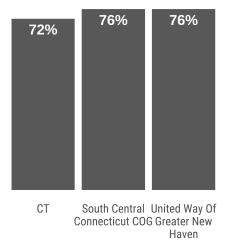
## Proposed Child Tax Credit (CTC) Report: United Way Of Greater New Haven

By Andrew Carr, DataHaven, March 2024

## Child Tax Credit Eligibility<sup>1</sup>

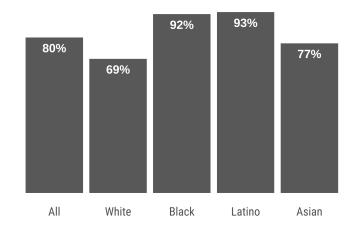
	Total Households	Families with Children	Eligible Families	Percent Eligible	Refund Amount
Connecticut	1.4M	375K	268K	72	\$306M
South Central Connecticut COG	226K	55K	42K	76	\$48M
United Way Of Greater New Haven	161K	40K	30K	76	\$35M





## Share of Families with Children Eligible for CTC by Race/Ethnicity

Greater New Haven



## **Demographic Profile**

	Median Income	Percent White	Percent Black	Percent Latino	Percent Asian
Connecticut	\$90K	64	10	17	5
South Central Connecticut COG	\$84K	61	12	19	4
United Way Of Greater New Haven	\$88K	58	16	18	4

<sup>&</sup>lt;sup>1</sup>For more information and a description of our methodology, see the 2024 DataHaven report, "The proposed Connecticut Child Tax Credit: Estimating impacts for towns, legislative districts, and households by race and ethnicity," at ctdatahaven.org/ctctc2024.