
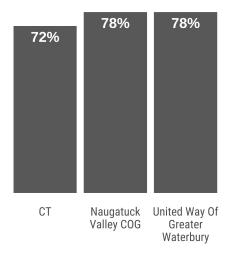
Proposed Child Tax Credit (CTC) Report: United Way Of Greater Waterbury

By Andrew Carr, DataHaven, March 2024

Child Tax Credit Eligibility¹

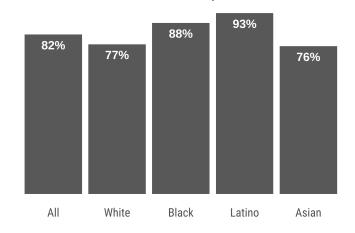
	Total Households	Families with Children	Eligible Families	Percent Eligible	Refund Amount
Connecticut	1.4M	375K	268K	72	\$306M
Naugatuck Valley COG	178K	47K	37K	78	\$42M
United Way Of Greater Waterbury	93K	26K	20K	78	\$23M





Share of Families with Children Eligible for CTC by Race/Ethnicity

Greater Waterbury



Demographic Profile

	Median	Percent	Percent	Percent	Percent
	Income	White	Black	Latino	Asian
Connecticut	\$90K	64	10	17	5
Naugatuck Valley COG	\$83K	61	10	19	$\frac{4}{4}$
United Way Of Greater Waterbury	\$84K	57	14	21	

¹For more information and a description of our methodology, see the 2024 DataHaven report, "The proposed Connecticut Child Tax Credit: Estimating impacts for towns, legislative districts, and households by race and ethnicity," at ctdatahaven.org/ctctc2024.