
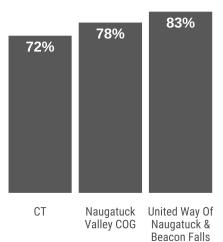
Proposed Child Tax Credit (CTC) Report: United Way Of Naugatuck & Beacon Falls

By Andrew Carr, DataHaven, March 2024

Child Tax Credit Eligibility¹

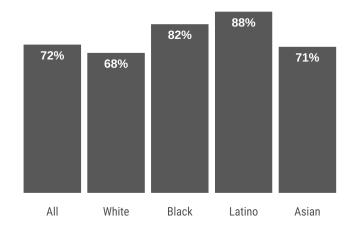
	Total Households	Families with Children	Eligible Families	Percent Eligible	Refund Amount
Connecticut	1.4M	375K	268K	72	\$306M
Naugatuck Valley COG	178K	47K	37K	78	\$42M
United Way Of Naugatuck & Beacon Falls	15K	3,554	2,943	83	\$3M





Share of Families with Children Eligible for CTC by Race/Ethnicity

Lower Naugatuck Valley



Demographic Profile

	Median Income	Percent White	Percent Black	Percent Latino	Percent Asian
Connecticut	\$90K	64	10	17	5
Naugatuck Valley COG	\$83K	61	10	19	4
United Way Of Naugatuck & Beacon Falls	\$92K	64	11	15	4

¹For more information and a description of our methodology, see the 2024 DataHaven report, "The proposed Connecticut Child Tax Credit: Estimating impacts for towns, legislative districts, and households by race and ethnicity," at ctdatahaven.org/ctctc2024.