
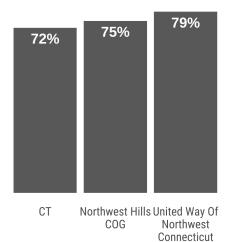
Proposed Child Tax Credit (CTC) Report: United Way Of Northwest Connecticut

By Andrew Carr, DataHaven, March 2024

Child Tax Credit Eligibility¹

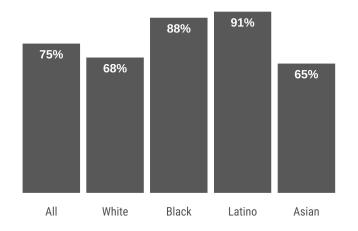
	Total Households	Families with Children	Eligible Families	Percent Eligible	Refund Amount
Connecticut	1.4M	375K	268K	72	\$306M
Northwest Hills COG	46K	11K	8,591	75	\$10M
United Way Of Northwest Connecticut	39K	9,121	7,241	79	\$8M





Share of Families with Children Eligible for CTC by Race/Ethnicity

Connecticut



Demographic Profile

	Median Income	Percent White	Percent Black	Percent Latino	Percent Asian
Connecticut	\$90K	64	10	17	5
Northwest Hills COG	\$88K	78	4	11	2
United Way Of Northwest Connecticut	\$86K	77	5	11	2

¹For more information and a description of our methodology, see the 2024 DataHaven report, "The proposed Connecticut Child Tax Credit: Estimating impacts for towns, legislative districts, and households by race and ethnicity," at ctdatahaven.org/ctctc2024.