
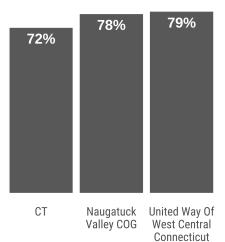
## Proposed Child Tax Credit (CTC) Report: United Way Of West Central Connecticut

By Andrew Carr, DataHaven, March 2024

## Child Tax Credit Eligibility<sup>1</sup>

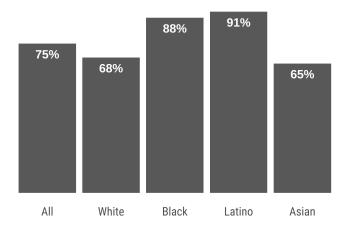
	Total Households	Families with Children	Eligible Families	Percent Eligible	Refund Amount
Connecticut	1.4M	375K	268K	72	\$306M
Naugatuck Valley COG	178K	47K	37K	78	\$42M
United Way Of West Central Connecticut	40K	10K	8,119	79	\$9M





## Share of Families with Children Eligible for CTC by Race/Ethnicity





## Demographic Profile

	Median Income	Percent White	Percent Black	Percent Latino	Percent Asian
Connecticut	\$90K	64	10	17	5
Naugatuck Valley COG	\$83K	61	10	19	4
United Way Of West Central Connecticut	\$88K	71	5	16	3

<sup>&</sup>lt;sup>1</sup>For more information and a description of our methodology, see the 2024 DataHaven report, "The proposed Connecticut Child Tax Credit: Estimating impacts for towns, legislative districts, and households by race and ethnicity," at ctdatahaven.org/ctctc2024.